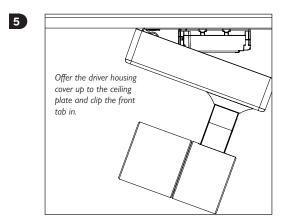
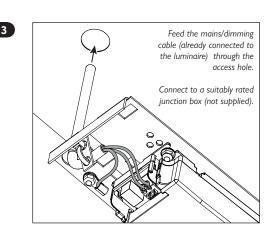
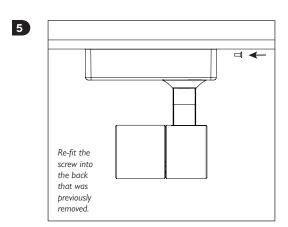


Cable Exit

Make provision for fixing holes with centres of 122 x 47mm (130.5mm diagonally) and make an access hole for the mains/dimming cable at the position of the rounded hole, Alternatively, use the Ceiling Plate as a template.







IMPORTANT INFORMATION

Encore® 60 / Encore® 80

IS1690/IS1691 IS1700/IS1701



Disconnect electricity supply before installation

To be installed by qualified personnel only, in accordance with current building and wiring regulations.

When installing, we recommend wearing disposable gloves to avoid fingerprinting to the paint work of the luminaire.

Read leaflet fully before installation.

Due to the weight of luminaries, ensure suitable fixings are used when installing.



THE SILVERLINK, WALLSEND, NEWCASTLE UPON TYNE,
TYNE & WEAR, NE28 9ND

Technical: (0191) 280 9914
Email: technical@hacel.co.uk
Web: www.hacel.co.uk

04/2025